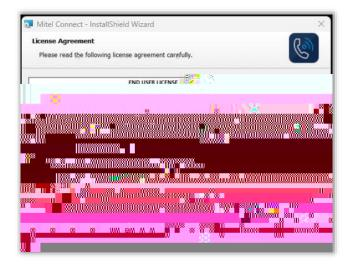
Go to Mitel.Binghamton.edu and download the appropriate version of the software for your computer.

Find the executable file in y

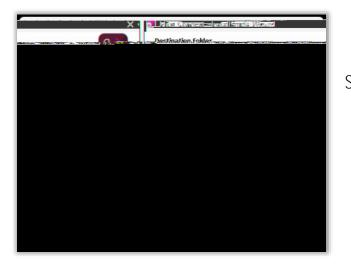
🔁 Mitel Connect - InstallShie			×
	Weicome t	the InstallShield Wizard fo	10.101
			2.00 %
	Computer, 14	o continue, click Next.	
U~\$800000		X	
		· II	_
	musii n		

Select to install the new version.

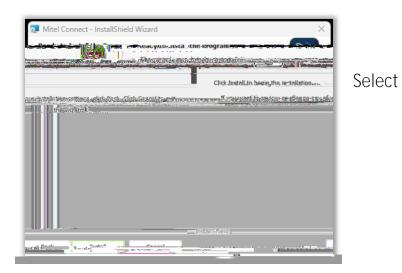


Select	to the License
Agreement	

Select to install the new version.



Select for the Destination Folder.





Now you can log in to the updated Connect Client. The software will look slightly different, but all the functions are still present.